

Pirelli Teruel Round, 4 - 6 September 2020

Results Tissot Superpole Race

Laps 10 = 50,770 Km - Time of Race 18'22.141 - Avg. 165,834 km/h

Pos	Grid	No. Rider	Nat	Team	Bike	Class	LL	Gap	Rel.	Fastest Lap	Speed	Qualifying	Speed
1	3	45 S. REDDING	GBR	ARUBA.IT Racing - Ducati	Ducati Panigale V4 R		10			1'49.813	318,6	1'49.017	314,9
2	1	1 J. REA	GBR	Kawasaki Racing Team WorldSBK	Kawasaki ZX-10RR		10	0.970	0.970	1'49.765	314,0	1'48.767	305,9
3	2	21 M. RINALDI	ITA	Team GOELEVEN	Ducati Panigale V4 R	IND	10	3.685	2.715	1'49.966	318,6	1'49.012	310,3
4	5	19 A. BAUTISTA	ESP	Team HRC	Honda CBR1000RR-R		10	4.833	1.148	1'50.084	325,3	1'49.217	314,0
5	8	7 C. DAVIES	GBR	ARUBA.IT Racing - Ducati	Ducati Panigale V4 R		10	5.097	0.264	1'49.996	325,3	1'49.396	312,1
6	9	22 A. LOWES	GBR	Kawasaki Racing Team WorldSBK	Kawasaki ZX-10RR		10	5.725	0.628	1'49.686	321,4	1'49.409	310,3
7	7	54 T. RAZGATLIOGLU	TUR	PATA YAMAHA WorldSBK Official Team	Yamaha YZF R1		10	7.822	2.097	1'49.998	318,6	1'49.358	311,2
8	6	91 L. HASLAM	GBR	Team HRC	Honda CBR1000RR-R		10	7.866	0.044	1'50.131	320,5	1'49.332	310,3
9	4	66 T. SYKES	GBR	BMW Motorrad WorldSBK Team	BMW S1000 RR		10	8.210	0.344	1'50.574	315,8	1'49.173	305,1
10	12	60 M. VAN DER MARK	NED	PATA YAMAHA WorldSBK Official Team	Yamaha YZF R1		10	8.587	0.377	1'50.230	317,6	1'49.671	307,7
11	10	76 L. BAZ	FRA	Ten Kate Racing Yamaha	Yamaha YZF R1	IND	10	9.942	1.355	1'50.210	312,1	1'49.417	303,4
12	11	64 F. CARICASULO	ITA	GRT Yamaha WorldSBK Junior Team	Yamaha YZF R1	IND	10	10.363	0.421	1'50.363	316,7	1'49.638	307,7
13	14	31 G. GERLOFF	USA	GRT Yamaha WorldSBK Junior Team	Yamaha YZF R1	IND	10	11.926	1.563	1'50.458	317,6	1'49.920	308,6
14	16	50 E. LAVERTY	IRL	BMW Motorrad WorldSBK Team	BMW S1000 RR		10	16.157	4.231	1'50.507	324,3	1'50.216	314,0
15	13	77 M. SCHEIB	CHI	ORELAC Racing VERDNATURA	Kawasaki ZX-10RR	IND	10	16.237	0.080	1'51.075	313,0	1'49.790	310,3
16	15	12 X. FORES	ESP	Kawasaki Puccetti Racing	Kawasaki ZX-10RR	IND	10	16.529	0.292	1'50.841	317,6	1'50.044	305,9
17	17	33 M. MELANDRI	ITA	Barni Racing Team	Ducati Panigale V4 R	IND	10	17.384	0.855	1'50.668	324,3	1'50.462	313,0
18	20	71 M. FERRARI	ITA	Motocorsa Racing	Ducati Panigale V4 R	IND	10	28.204	10.820	1'51.807	317,6	1'51.542	306,8
19	19	20 S. BARRIER	FRA	Brix Performance	Ducati Panigale V4 R	IND	10	30.917	2.713	1'51.908	315,8	1'51.355	307,7
20	18	40 R. RAMOS	ESP	OUTDO Kawasaki TPR	Kawasaki ZX-10RR	IND	10	31.003	0.086	1'52.116	311,2	1'51.181	301,7
21	21	13 T. TAKAHASHI	JPN	MIE Racing HONDA Team	Honda CBR1000RR-R	IND	10	32.699	1.696	1'52.335	312,1	1'51.883	305,9

AIR	Humidity:	58%	Temp:	21°C
TRACK	Condition:	Dry	Temp:	29°C

Records	Pole (SP)	2020	J.Rea	1'48.860	167,90 Km/h
	Race (RC1)	2019	A.Bautista	1'49.755	166,53 Km/h
	All Times (SP)	2020	J.Rea	1'48.860	167,90 Km/h
Race Fastest Lap	(New Record)	Lap 2	A.Lowes	1'49.686	166,63 Km/h

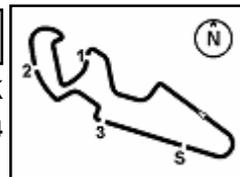
LAP LEADERS				
No. Rider	From	To	Laps	Total
45 S. REDDING	1	10	10	10

TOTAL LEADER LAPS				
No. Rider	Laps			
1 J. REA	135	76 L. BAZ		3
45 S. REDDING	49			
21 M. RINALDI	18			
66 T. SYKES	11			
54 T. RAZGATLIOGLU	6			
22 A. LOWES	3			
60 M. VAN DER MARK	3			

Start 06/09/2020 11:00 End 11:19 The results are provisional until the end of the time limit for protests and appeals and the completion of the technical checks.

These data/results cannot be reproduced, stored and/or transmitted in whole or in part by any manner of electronic, mechanical, photocopying, recording, broadcasting or otherwise now known or herein after developed without the previous express consent by the copyright owner, except for reproduction in daily press and regular printed publications on sale to the public within 60 days of the event related to those data/results and always provided that copyright symbol appears together as follows below.

© DORNA WSBK ORGANIZATION Srl 2020



Pirelli Teruel Round, 4 - 6 September 2020 Results Tissot Superpole Race

Race Highlights

Time	No. Rider	Description
10.57.55		Warm-up Lap Start
11.00.48		Start
11.02.05		No Jump Start
11.19.58		End Of Session

06/09/2020 Start End The results are provisional until the end of the time limit for protests and appeals and the completion of the technical checks.

These data/results cannot be reproduced, stored and/or transmitted in whole or in part by any manner of electronic, mechanical, photocopying, recording, broadcasting or otherwise now known or herein after developed without the previous express consent by the copyright owner, except for reproduction in daily press and regular printed publications on sale to the public within 60 days of the event related to those data/results and always provided that copyright symbol appears together as follows below.

© DORNA WSBK ORGANIZATION Srl 2020

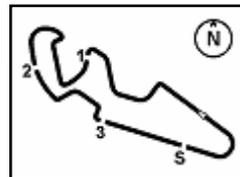
FKR PERUGIA TIMING



Official Tyre Supplier



Official Timekeeper


Pirelli Teruel Round, 4 - 6 September 2020
Lap Chart Tissot Superpole Race

Lap		1	2	3	4	5	6	7	8	9	10
1	45	45	45	45	45	45	45	45	45	45	45
2	1	1	1	1	1	1	1	1	1	1	1
3	21	21	21	21	21	21	21	21	21	21	21
4	54	54	54	22	22	22	22	19	19	19	19
5	66	22	22	54	54	19	19	7	7	7	7
6	22	19	19	19	19	54	7	22	22	22	22
7	19	66	66	7	7	7	54	54	54	54	54
8	91	91	91	66	66	91	91	91	91	91	91
9	7	7	7	91	91	66	66	66	66	66	66
10	76	76	76	76	76	60	60	60	60	60	60
11	77	64	60	60	60	76	76	76	76	76	76
12	64	60	64	64	64	64	64	64	64	64	64
13	60	77	77	77	31	31	31	31	31	31	31
14	33	50	50	31	77	77	77	77	50	50	50
15	50	31	31	50	50	50	50	50	77	77	77
16	31	12	12	12	12	33	12	12	12	12	12
17	12	33	33	33	33	12	33	33	33	33	33
18	20	20	20	20	71	20	20	20	71	71	71
19	40	40	71	71	20	71	71	71	20	20	20
20	71	71	40	40	40	40	40	40	40	40	40
21	13	13	13	13	13	13	13	13	13	13	13

Final Result		
1	45 S. REDDING	Laps 10
2	1 J. REA	0.970
3	21 M. RINALDI	3.685
4	19 A. BAUTISTA	4.833
5	7 C. DAVIES	5.097
6	22 A. LOWES	5.725
7	54 T. RAZGATLIOGLU	7.822
8	91 L. HASLAM	7.866
9	66 T. SYKES	8.210
10	60 M. VAN DER MARK	8.587
11	76 L. BAZ	9.942
12	64 F. CARICASULO	10.363
13	31 G. GERLOFF	11.926
14	50 E. LAVERTY	16.157
15	77 M. SCHEIB	16.237
16	12 X. FORES	16.529
17	33 M. MELANDRI	17.384
18	71 M. FERRARI	28.204
19	20 S. BARRIER	30.917
20	40 R. RAMOS	31.003
21	13 T. TAKAHASHI	32.699

06/09/2020

These data/results cannot be reproduced, stored and/or transmitted in whole or in part by any manner of electronic, mechanical, photocopying, recording, broadcasting or otherwise now known or herein after developed without the previous express consent by the copyright owner, except for reproduction in daily press and regular printed publications on sale to the public within 60 days of the event related to those data/results and always provided that copyright symbol appears together as follows below.

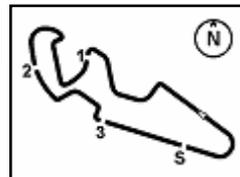
© DORNA WSBK ORGANIZATION Srl 2020

FCR PERIGIA TIMING


Official Tyre Supplier



Official Timekeeper



MotorLand Aragon 5.077 m

Pirelli Teruel Round, 4 - 6 September 2020
Lap Chart Tissot Superpole Race
2 / 3
Lap 1

1	45	S.Redding	1'51.870
2	1	J.Rea	0.065
3	21	M.Rinaldi	0.430
4	54	T.Razgatioglu	0.790
5	66	T.Sykes	1.054
6	22	A.Lowes	1.139
7	19	A.Bautista	1.340
8	91	L.Haslam	1.637
9	7	C.Davies	1.913
10	76	L.Baz	2.088
11	77	M.Scheib	2.300
12	64	F.Caricasulo	2.432
13	60	M.van der Mark	2.762
14	33	M.Melandri	3.181
15	50	E.Laverty	3.558
16	31	G.Gerloff	3.724
17	12	X.Fores	3.797
18	20	S.Barrier	4.659
19	40	R.Ramos	4.879
20	71	M.Ferrari	4.982
21	13	T.Takahashi	5.802

Lap 2

1	45	S.Redding	3'41.789
2	1	J.Rea	0.343
3	21	M.Rinaldi	0.477
4	54	T.Razgatioglu	0.869
5	22	A.Lowes	0.906
6	19	A.Bautista	1.647
7	66	T.Sykes	1.709
8	91	L.Haslam	1.849
9	7	C.Davies	2.171
10	76	L.Baz	2.379
11	64	F.Caricasulo	2.876
12	60	M.van der Mark	3.548
13	77	M.Scheib	3.607
14	50	E.Laverty	4.205
15	31	G.Gerloff	4.509
16	12	X.Fores	4.994
17	33	M.Melandri	5.405
18	20	S.Barrier	6.988
19	40	R.Ramos	7.202
20	71	M.Ferrari	7.271
21	13	T.Takahashi	8.218

Lap 3

1	45	S.Redding	5'31.910
2	1	J.Rea	0.228
3	21	M.Rinaldi	0.610
4	54	T.Razgatioglu	1.038
5	22	A.Lowes	1.076
6	19	A.Bautista	1.610
7	66	T.Sykes	2.270
8	91	L.Haslam	2.615
9	7	C.Davies	2.652
10	76	L.Baz	3.067
11	60	M.van der Mark	3.657
12	64	F.Caricasulo	3.987
13	77	M.Scheib	4.561
14	50	E.Laverty	4.591
15	31	G.Gerloff	4.846
16	12	X.Fores	5.714
17	33	M.Melandri	5.952
18	20	S.Barrier	9.216
19	71	M.Ferrari	9.595
20	40	R.Ramos	9.716
21	13	T.Takahashi	10.981

Lap 4

1	45	S.Redding	7'21.819
2	1	J.Rea	0.084
3	21	M.Rinaldi	0.697
4	22	A.Lowes	0.982

5	54	T.Razgatioglu	1.855
6	19	A.Bautista	1.894
7	7	C.Davies	2.906
8	66	T.Sykes	3.009
9	91	L.Haslam	3.246
10	76	L.Baz	3.729
11	60	M.van der Mark	4.036
12	64	F.Caricasulo	4.529
13	77	M.Scheib	6.122
14	31	G.Gerloff	6.212
15	50	E.Laverty	6.438
16	12	X.Fores	6.748
17	33	M.Melandri	7.170
18	20	S.Barrier	11.215
19	71	M.Ferrari	11.493
20	40	R.Ramos	11.923
21	13	T.Takahashi	15.426

Lap 5

1	45	S.Redding	9'11.632
2	1	J.Rea	0.282
3	21	M.Rinaldi	1.014
4	22	A.Lowes	1.426
5	54	T.Razgatioglu	2.667
6	19	A.Bautista	2.733
7	7	C.Davies	3.089
8	66	T.Sykes	4.097
9	91	L.Haslam	4.184
10	76	L.Baz	4.815
11	60	M.van der Mark	4.856
12	64	F.Caricasulo	5.396
13	31	G.Gerloff	7.548
14	77	M.Scheib	7.712
15	50	E.Laverty	8.148
16	12	X.Fores	8.323
17	33	M.Melandri	8.570
18	71	M.Ferrari	14.000
19	20	S.Barrier	14.198
20	40	R.Ramos	14.378
21	13	T.Takahashi	18.596

Lap 6

1	45	S.Redding	11'01.579
2	1	J.Rea	0.321
3	21	M.Rinaldi	1.138
4	22	A.Lowes	2.430
5	19	A.Bautista	3.233
6	54	T.Razgatioglu	3.494
7	7	C.Davies	3.518
8	91	L.Haslam	4.918
9	66	T.Sykes	5.144
10	60	M.van der Mark	5.595
11	76	L.Baz	6.146
12	64	F.Caricasulo	6.310
13	31	G.Gerloff	8.648
14	77	M.Scheib	9.083
15	50	E.Laverty	9.917
16	33	M.Melandri	10.116
17	12	X.Fores	10.262
18	20	S.Barrier	17.490
19	71	M.Ferrari	17.610
20	40	R.Ramos	17.664
21	13	T.Takahashi	21.365

Lap 7

1	45	S.Redding	12'51.610
2	1	J.Rea	0.304
3	21	M.Rinaldi	1.643
4	22	A.Lowes	3.534
5	19	A.Bautista	3.591
6	7	C.Davies	4.036
7	54	T.Razgatioglu	4.491
8	91	L.Haslam	5.563
9	66	T.Sykes	6.008
10	60	M.van der Mark	6.306

11	76	L.Baz	7.157
12	64	F.Caricasulo	7.603
13	31	G.Gerloff	9.486
14	77	M.Scheib	10.428
15	50	E.Laverty	11.212
16	12	X.Fores	11.887
17	33	M.Melandri	12.271
18	20	S.Barrier	20.117
19	71	M.Ferrari	20.231
20	40	R.Ramos	20.369
21	13	T.Takahashi	23.948

Lap 8

1	45	S.Redding	14'41.638
2	1	J.Rea	0.555
3	21	M.Rinaldi	1.906
4	19	A.Bautista	4.179
5	7	C.Davies	4.391
6	22	A.Lowes	4.772
7	54	T.Razgatioglu	5.681
8	91	L.Haslam	6.159
9	66	T.Sykes	6.832
10	60	M.van der Mark	6.953
11	76	L.Baz	8.165
12	64	F.Caricasulo	8.800
13	31	G.Gerloff	10.253
14	77	M.Scheib	12.237
15	50	E.Laverty	12.574
16	12	X.Fores	13.200
17	33	M.Melandri	13.435
18	20	S.Barrier	23.157
19	71	M.Ferrari	23.275
20	40	R.Ramos	23.384
21	13	T.Takahashi	26.885

Lap 9

1	45	S.Redding	16'31.767
2	1	J.Rea	0.746
3	21	M.Rinaldi	2.658
4	19	A.Bautista	4.507
5	7	C.Davies	4.694
6	22	A.Lowes	5.120
7	54	T.Razgatioglu	6.638
8	91	L.Haslam	6.681
9	66	T.Sykes	7.569
10	60	M.van der Mark	7.810
11	76	L.Baz	8.886
12	64	F.Caricasulo	9.709
13	31	G.Gerloff	11.013
14	50	E.Laverty	14.456
15	77	M.Scheib	14.542
16	12	X.Fores	14.689
17	33	M.Melandri	14.942
18	71	M.Ferrari	25.785
19	20	S.Barrier	26.997
20	40	R.Ramos	27.153
21	13	T.Takahashi	29.870

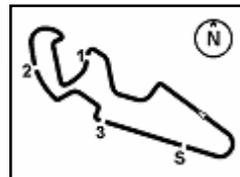
Lap 10

1	45	S.Redding	18'22.141
2	1	J.Rea	0.970
3	21	M.Rinaldi	3.685
4	19	A.Bautista	4.833
5	7	C.Davies	5.097
6	22	A.Lowes	5.725
7	54	T.Razgatioglu	7.822
8	91	L.Haslam	7.866
9	66	T.Sykes	8.210
10	60	M.van der Mark	8.587
11	76	L.Baz	9.942
12	64	F.Caricasulo	10.363
13	31	G.Gerloff	11.926
14	50	E.Laverty	16.157
15	77	M.Scheib	16.237
16	12	X.Fores	16.529

06/09/2020

These data/results cannot be reproduced, stored and/or transmitted in whole or in part by any manner of electronic, mechanical, photocopying, recording, broadcasting or otherwise now known or herein after developed without the previous express consent by the copyright owner, except for reproduction in daily press and regular printed publications on sale to the public within 60 days of the event related to those data/results and always provided that copyright symbol appears together as follows below.

© DORNA WSBK ORGANIZATION Srl 2020



Pirelli Teruel Round, 4 - 6 September 2020

Lap Chart Tissot Superpole Race

Race Pace Comparison

	45 Red	1 Rea	21 Rin	19 Bau	7 Dav	22 Low	54 Raz	91 Has	66 Syk	60 vdM	76 Baz	64 Car	31 Ger	50 Lav
1	1'51.870	1'51.935	1'52.300	1'53.210	1'53.783	1'53.009	1'52.660	1'53.507	1'52.924	1'54.632	1'53.958	1'54.302	1'55.594	1'55.428
2	1'49.919	1'50.197	1'49.966	1'50.226	1'50.177	1'49.686	1'49.998	1'50.131	1'50.574	1'50.705	1'50.210	1'50.363	1'50.704	1'50.566
3	1'50.121	1'50.006	1'50.254	1'50.084	1'50.602	1'50.291	1'50.290	1'50.887	1'50.682	1'50.230	1'50.809	1'51.232	1'50.458	1'50.507
4	1'49.909	1'49.765	1'49.996	1'50.193	1'50.163	1'49.815	1'50.726	1'50.540	1'50.648	1'50.288	1'50.571	1'50.451	1'51.275	1'51.756
5	1'49.813	1'50.011	1'50.130	1'50.652	1'49.996	1'50.257	1'50.625	1'50.751	1'50.901	1'50.633	1'50.899	1'50.680	1'51.149	1'51.523
6	1'49.947	1'49.986	1'50.071	1'50.447	1'50.376	1'50.951	1'50.774	1'50.681	1'50.994	1'50.686	1'51.278	1'50.861	1'51.047	1'51.716
7	1'50.031	1'50.014	1'50.536	1'50.389	1'50.549	1'51.135	1'51.028	1'50.676	1'50.895	1'50.742	1'51.042	1'51.324	1'50.869	1'51.326
8	1'50.028	1'50.279	1'50.291	1'50.616	1'50.383	1'51.266	1'51.218	1'50.624	1'50.852	1'50.675	1'51.036	1'51.225	1'50.795	1'51.390
9	1'50.129	1'50.320	1'50.881	1'50.457	1'50.432	1'50.477	1'51.086	1'50.651	1'50.866	1'50.986	1'50.850	1'51.038	1'50.889	1'52.011
10	1'50.374	1'50.598	1'51.401	1'50.700	1'50.777	1'50.979	1'51.558	1'51.559	1'51.015	1'51.151	1'51.430	1'51.028	1'51.287	1'52.075

	77 Sch	12 For	33 Mel	71 Fer	20 Bar	40 Ram	13 Tak
1	1'54.170	1'55.667	1'55.051	1'56.852	1'56.529	1'56.749	1'57.672
2	1'51.226	1'51.116	1'52.143	1'52.208	1'52.248	1'52.242	1'52.335
3	1'51.075	1'50.841	1'50.668	1'52.445	1'52.349	1'52.635	1'52.884
4	1'51.470	1'50.943	1'51.127	1'51.807	1'51.908	1'52.116	1'54.354
5	1'51.403	1'51.388	1'51.213	1'52.320	1'52.796	1'52.268	1'52.983
6	1'51.318	1'51.886	1'51.493	1'53.557	1'53.239	1'53.233	1'52.716
7	1'51.376	1'51.656	1'52.186	1'52.652	1'52.658	1'52.736	1'52.614
8	1'51.837	1'51.341	1'51.192	1'53.072	1'53.068	1'53.043	1'52.965
9	1'52.434	1'51.618	1'51.636	1'52.639	1'53.969	1'53.898	1'53.114
10	1'52.069	1'52.214	1'52.816	1'52.793	1'54.294	1'54.224	1'53.203

06/09/2020

These data/results cannot be reproduced, stored and/or transmitted in whole or in part by any manner of electronic, mechanical, photocopying, recording, broadcasting or otherwise now known or herein after developed without the previous express consent by the copyright owner, except for reproduction in daily press and regular printed publications on sale to the public within 60 days of the event related to those data/results and always provided that copyright symbol appears together as follows below.

© DORNA WSBK ORGANIZATION Srl 2020

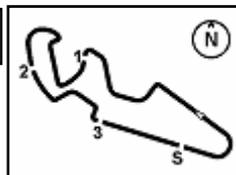
FICR PERUGIA TIMING



Official Tyre Supplier



Official Timekeeper



Pirelli Teruel Round, 4 - 6 September 2020 Best Sectors & Speed Tissot Superpole Race

RESULTS

Pos	Driver	Team	Laps
1	45 S. REDDING	Ducati Panigale V4 R	10
2	1 J. REA	Kawasaki ZX-10RR	0.970
3	21 M. RINALDI	Ducati Panigale V4 R	3.685
4	19 A. BAUTISTA	Honda CBR1000RR-R	4.833
5	7 C. DAVIES	Ducati Panigale V4 R	5.097
6	22 A. LOWES	Kawasaki ZX-10RR	5.725
7	54 T. RAZGATLIOGLU	Yamaha YZF R1	7.822
8	91 L. HASLAM	Honda CBR1000RR-R	7.866
9	66 T. SYKES	BMW S1000 RR	8.210
10	60 M. VAN DER MARK	Yamaha YZF R1	8.587
11	76 L. BAZ	Yamaha YZF R1	9.942
12	64 F. CARICASULO	Yamaha YZF R1	10.363
13	31 G. GERLOFF	Yamaha YZF R1	11.926
14	50 E. LAVERTY	BMW S1000 RR	16.157
15	77 M. SCHEIB	Kawasaki ZX-10RR	16.237
16	12 X. FORES	Kawasaki ZX-10RR	16.529
17	33 M. MELANDRI	Ducati Panigale V4 R	17.384
18	71 M. FERRARI	Ducati Panigale V4 R	28.204
19	20 S. BARRIER	Ducati Panigale V4 R	30.917
20	40 R. RAMOS	Kawasaki ZX-10RR	31.003
21	13 T. TAKAHASHI	Honda CBR1000RR-R	32.699

SPEED

Pos	Driver	Team	Speed
1	19 A. BAUTISTA	Honda CBR1000RR-R	325.3
2	7 C. DAVIES	Ducati Panigale V4 R	325.3
3	33 M. MELANDRI	Ducati Panigale V4 R	324.3
4	50 E. LAVERTY	BMW S1000 RR	324.3
5	22 A. LOWES	Kawasaki ZX-10RR	321.4
6	91 L. HASLAM	Honda CBR1000RR-R	320.5
7	45 S. REDDING	Ducati Panigale V4 R	318.6
8	21 M. RINALDI	Ducati Panigale V4 R	318.6
9	54 T. RAZGATLIOGLU	Yamaha YZF R1	318.6
10	71 M. FERRARI	Ducati Panigale V4 R	317.6
11	12 X. FORES	Kawasaki ZX-10RR	317.6
12	60 M. VAN DER MARK	Yamaha YZF R1	317.6
13	31 G. GERLOFF	Yamaha YZF R1	317.6
14	64 F. CARICASULO	Yamaha YZF R1	316.7
15	20 S. BARRIER	Ducati Panigale V4 R	315.8
16	66 T. SYKES	BMW S1000 RR	315.8
17	1 J. REA	Kawasaki ZX-10RR	314.0
18	77 M. SCHEIB	Kawasaki ZX-10RR	313.0
19	76 L. BAZ	Yamaha YZF R1	312.1
20	13 T. TAKAHASHI	Honda CBR1000RR-R	312.1
21	40 R. RAMOS	Kawasaki ZX-10RR	311.2

SEG. 1

1	22 A. LOWES	31.328
2	21 M. RINALDI	31.404
3	19 A. BAUTISTA	31.408
4	1 J. REA	31.410
5	7 C. DAVIES	31.418
6	54 T. RAZGATLIOGLU	31.424
7	91 L. HASLAM	31.463
8	77 M. SCHEIB	31.466
9	60 M. VAN DER MARK	31.472
10	45 S. REDDING	31.490
11	76 L. BAZ	31.495
12	64 F. CARICASULO	31.519
13	31 G. GERLOFF	31.564
14	66 T. SYKES	31.616
15	50 E. LAVERTY	31.638
16	12 X. FORES	31.657
17	33 M. MELANDRI	31.774
18	13 T. TAKAHASHI	31.962
19	71 M. FERRARI	32.010
20	40 R. RAMOS	32.043
21	20 S. BARRIER	32.183

SEG. 2

1	1 J. REA	30.699
2	45 S. REDDING	30.911
3	22 A. LOWES	30.929
4	60 M. VAN DER MARK	30.968
5	7 C. DAVIES	30.988
6	21 M. RINALDI	31.003
7	76 L. BAZ	31.015
8	91 L. HASLAM	31.044
9	19 A. BAUTISTA	31.048
10	64 F. CARICASULO	31.079
11	66 T. SYKES	31.124
12	54 T. RAZGATLIOGLU	31.131
13	50 E. LAVERTY	31.143
14	12 X. FORES	31.181
15	31 G. GERLOFF	31.212
16	77 M. SCHEIB	31.252
17	33 M. MELANDRI	31.300
18	20 S. BARRIER	31.375
19	71 M. FERRARI	31.505
20	40 R. RAMOS	31.613
21	13 T. TAKAHASHI	31.722

SEG. 3

1	45 S. REDDING	21.203
2	31 G. GERLOFF	21.270
3	54 T. RAZGATLIOGLU	21.294
4	19 A. BAUTISTA	21.328
5	60 M. VAN DER MARK	21.343
6	22 A. LOWES	21.358
7	91 L. HASLAM	21.381
8	66 T. SYKES	21.387
9	7 C. DAVIES	21.387
10	21 M. RINALDI	21.388
11	1 J. REA	21.403
12	76 L. BAZ	21.415
13	64 F. CARICASULO	21.456
14	50 E. LAVERTY	21.528
15	12 X. FORES	21.544
16	33 M. MELANDRI	21.550
17	77 M. SCHEIB	21.564
18	13 T. TAKAHASHI	21.723
19	71 M. FERRARI	21.764
20	20 S. BARRIER	21.774
21	40 R. RAMOS	21.847

SEG. 4

1	7 C. DAVIES	25.884
2	22 A. LOWES	25.946
3	21 M. RINALDI	25.969
4	1 J. REA	25.978
5	45 S. REDDING	25.998
6	64 F. CARICASULO	26.000
7	91 L. HASLAM	26.030
8	33 M. MELANDRI	26.030
9	60 M. VAN DER MARK	26.095
10	77 M. SCHEIB	26.103
11	19 A. BAUTISTA	26.123
12	54 T. RAZGATLIOGLU	26.149
13	12 X. FORES	26.159
14	50 E. LAVERTY	26.179
15	66 T. SYKES	26.197
16	31 G. GERLOFF	26.225
17	76 L. BAZ	26.252
18	71 M. FERRARI	26.294
19	40 R. RAMOS	26.451
20	20 S. BARRIER	26.469
21	13 T. TAKAHASHI	26.647

06/09/2020

These data/results cannot be reproduced, stored and/or transmitted in whole or in part by any manner of electronic, mechanical, photocopying, recording, broadcasting or otherwise now known or herein after developed without the previous express consent by the copyright owner, except for reproduction in daily press and regular printed publications on sale to the public within 60 days of the event related to those data/results and always provided that copyright symbol appears together as follows below.

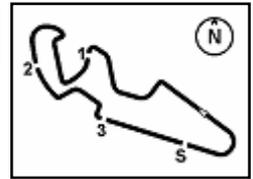
© DORNA WSBK ORGANIZATION Srl 2020

FICR PERUGIA TIMING


Official Tyre Supplier



Official Timekeeper



Pirelli Teruel Round, 4 - 6 September 2020 Chronological Analysis Tissot Superpole Race

Start at 11:00'42.013

1 / 3

1° 45 S. REDDING (1'49.813)							
Lap	Seg.1	Seg.2	Seg.3	Seg.4	Lap Time	km/h	Local Time
1		30.911	21.203	26.189	1'51.870	314,0	11:02'33.883
2	31.596	31.026	21.299	25.998	1'49.919	318,6	11:04'23.802
3	31.600	31.068	21.366	26.087	1'50.121	316,7	11:06'13.923
4	31.515	31.054	21.276	26.064	1'49.909	316,7	11:08'03.832
5	31.490	30.971	21.313	26.039	1'49.813	316,7	11:09'53.645
6	31.532	31.024	21.367	26.024	1'49.947	316,7	11:11'43.592
7	31.492	31.114	21.291	26.134	1'50.031	316,7	11:13'33.623
8	31.524	31.013	21.369	26.122	1'50.028	314,9	11:15'23.651
9	31.541	31.083	21.399	26.106	1'50.129	314,9	11:17'13.780
10	31.542	31.157	21.435	26.240	1'50.374	314,0	11:19'04.154
Race Time 18'22.141							

2° 1 J. REA (1'49.765)							
Lap	Seg.1	Seg.2	Seg.3	Seg.4	Lap Time	km/h	Local Time
1		30.699	21.651	26.107	1'51.935	312,1	11:02'33.948
2	31.610	31.012	21.497	26.078	1'50.197	314,0	11:04'24.145
3	31.414	30.945	21.570	26.077	1'50.006	314,0	11:06'14.151
4	31.410	30.974	21.403	25.978	1'49.765	314,0	11:08'03.916
5	31.558	30.908	21.426	26.119	1'50.011	314,0	11:09'53.927
6	31.425	30.909	21.612	26.040	1'49.986	314,0	11:11'43.913
7	31.508	30.913	21.418	26.175	1'50.014	314,0	11:13'33.927
8	31.604	30.947	21.458	26.270	1'50.279	312,1	11:15'24.206
9	31.672	31.049	21.437	26.162	1'50.320	313,0	11:17'14.526
10	31.635	31.119	21.474	26.370	1'50.598	310,3	11:19'05.124
Race Time 18'23.111							

3° 21 M. RINALDI (1'49.966)							
Lap	Seg.1	Seg.2	Seg.3	Seg.4	Lap Time	km/h	Local Time
1		31.003	21.388	26.117	1'52.300	316,7	11:02'34.313
2	31.487	31.058	21.452	25.969	1'49.966	318,6	11:04'24.279
3	31.640	31.062	21.463	26.089	1'50.254	317,6	11:06'14.533
4	31.404	31.067	21.440	26.085	1'49.996	317,6	11:08'04.529
5	31.480	31.015	21.457	26.178	1'50.130	315,8	11:09'54.659
6	31.404	31.064	21.536	26.067	1'50.071	316,7	11:11'44.730
7	31.563	31.149	21.624	26.200	1'50.536	314,0	11:13'35.266
8	31.620	31.035	21.534	26.102	1'50.291	313,0	11:15'25.557
9	31.674	31.280	21.626	26.301	1'50.881	314,0	11:17'16.438
10	31.827	31.342	21.775	26.457	1'51.401	311,2	11:19'07.839
Race Time 18'25.826							

4° 19 A. BAUTISTA (1'50.084)							
Lap	Seg.1	Seg.2	Seg.3	Seg.4	Lap Time	km/h	Local Time
1		31.380	21.343	26.123	1'53.210	322,4	11:02'35.223
2	31.549	31.048	21.494	26.135	1'50.226	324,3	11:04'25.449
3	31.577	31.051	21.328	26.128	1'50.084	321,4	11:06'15.533
4	31.408	31.178	21.419	26.188	1'50.193	322,4	11:08'05.726
5	31.675	31.264	21.386	26.327	1'50.652	323,4	11:09'56.378
6	31.671	31.224	21.371	26.181	1'50.447	322,4	11:11'46.825
7	31.567	31.170	21.445	26.207	1'50.389	325,3	11:13'37.214
8	31.648	31.335	21.379	26.254	1'50.616	318,6	11:15'27.830
9	31.544	31.213	21.379	26.321	1'50.457	318,6	11:17'18.287
10	31.583	31.376	21.384	26.357	1'50.700	318,6	11:19'08.987
Race Time 18'26.974							

5° 7 C. DAVIES (1'49.996)							
Lap	Seg.1	Seg.2	Seg.3	Seg.4	Lap Time	km/h	Local Time
1		31.265	21.607	25.884	1'53.783	320,5	11:02'35.796
2	31.418	30.988	21.519	26.252	1'50.177	325,3	11:04'25.973
3	31.690	31.177	21.542	26.193	1'50.602	324,3	11:06'16.575
4	31.607	31.102	21.387	26.067	1'50.163	323,4	11:08'06.738
5	31.568	31.088	21.390	25.950	1'49.996	320,5	11:09'56.734
6	31.503	31.155	21.529	26.189	1'50.376	324,3	11:11'47.110
7	31.856	31.143	21.474	26.076	1'50.549	318,6	11:13'37.659
8	31.487	31.243	21.521	26.132	1'50.383	319,5	11:15'28.042

9	31.556	31.266	21.458	26.152	1'50.432	320,5	11:17'18.474
10	31.607	31.361	21.566	26.243	1'50.777	318,6	11:19'09.251
Race Time 18'27.238							

6° 22 A. LOWES (1'49.686)							
Lap	Seg.1	Seg.2	Seg.3	Seg.4	Lap Time	km/h	Local Time
1		30.981	21.473	26.083	1'53.009	319,5	11:02'35.022
2	31.328	30.929	21.483	25.946	1'49.686	321,4	11:04'24.708
3	31.526	31.296	21.487	25.982	1'50.291	321,4	11:06'14.999
4	31.420	31.021	21.358	26.016	1'49.815	319,5	11:08'04.814
5	31.449	31.165	21.468	26.175	1'50.257	316,7	11:09'55.071
6	31.443	31.406	21.627	26.475	1'50.951	314,0	11:11'46.022
7	31.792	31.301	21.587	26.455	1'51.135	312,1	11:13'37.157
8	31.902	31.643	21.509	26.212	1'51.266	314,9	11:15'28.423
9	31.555	31.282	21.454	26.186	1'50.477	316,7	11:17'18.900
10	31.748	31.394	21.455	26.382	1'50.979	314,0	11:19'09.879
Race Time 18'27.866							

7° 54 T. RAZGATLIOGLU (1'49.998)							
Lap	Seg.1	Seg.2	Seg.3	Seg.4	Lap Time	km/h	Local Time
1		31.205	21.295	26.250	1'52.660	314,9	11:02'34.673
2	31.424	31.131	21.294	26.149	1'49.998	318,6	11:04'24.671
3	31.433	31.313	21.388	26.156	1'50.290	315,8	11:06'14.961
4	31.751	31.281	21.371	26.323	1'50.726	314,9	11:08'05.687
5	31.546	31.285	21.390	26.404	1'50.625	312,1	11:09'56.312
6	31.540	31.278	21.383	26.573	1'50.774	312,1	11:11'47.086
7	31.763	31.284	21.650	26.331	1'51.028	317,6	11:13'38.114
8	31.631	31.558	21.534	26.495	1'51.218	312,1	11:15'29.332
9	31.618	31.412	21.510	26.546	1'51.086	312,1	11:17'20.418
10	31.840	31.548	21.585	26.585	1'51.558	305,1	11:19'11.976
Race Time 18'29.963							

8° 91 L. HASLAM (1'50.131)							
Lap	Seg.1	Seg.2	Seg.3	Seg.4	Lap Time	km/h	Local Time
1		31.271	21.403	26.030	1'53.507	316,7	11:02'35.520
2	31.463	31.044	21.480	26.144	1'50.131	320,5	11:04'25.651
3	31.925	31.064	21.545	26.353	1'50.887	319,5	11:06'16.538
4	31.737	31.291	21.399	26.113	1'50.540	317,6	11:08'07.078
5	31.702	31.299	21.640	26.110	1'50.751	317,6	11:09'57.829
6	31.612	31.262	21.528	26.279	1'50.681	315,8	11:11'48.510
7	31.748	31.180	21.390	26.358	1'50.676	315,8	11:13'39.186
8	31.571	31.369	21.381	26.303	1'50.624	314,9	11:15'29.810
9	31.571	31.198	21.494	26.388	1'50.651	316,7	11:17'20.461
10	31.935	31.458	21.758	26.408	1'51.559	311,2	11:19'12.020
Race Time 18'30.007							

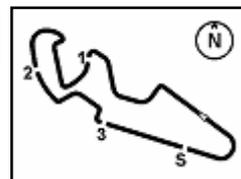
9° 66 T. SYKES (1'50.574)							
Lap	Seg.1	Seg.2	Seg.3	Seg.4	Lap Time	km/h	Local Time
1		31.205	21.387	26.197	1'52.924	314,9	11:02'34.937
2	31.633	31.159	21.451	26.331	1'50.574	313,0	11:04'25.511
3	31.781	31.196	21.479	26.226	1'50.682	314,9	11:06'16.193
4	31.616	31.124	21.456	26.452	1'50.648	314,0	11:08'06.841
5	31.742	31.398	21.469	26.292	1'50.901	314,0	11:09'57.742
6	31.905	31.206	21.598	26.285	1'50.994	315,8	11:11'48.736
7	31.763	31.244	21.587	26.301	1'50.895	313,0	11:13'39.631
8	31.703	31.326	21.487	26.336	1'50.852	312,1	11:15'30.483
9	31.732	31.232	21.510	26.392	1'50.866	312,1	11:17'21.349
10	31.796	31.293	21.630	26.296	1'51.015	312,1	11:19'12.364
Race Time 18'30.351							

10° 60 M. VAN DER MARK (1'50.230)							
Lap	Seg.1	Seg.2	Seg.3	Seg.4	Lap Time	km/h	Local Time
1		31.468	21.595	26.095	1'54.632	315,8	11:02'36.645
2	31.472	31.056	21.733	26.444	1'50.705	317,6	11:04'27.350
3	31.540	30.968	21.428	26.294	1'50.230	313,0	11:06'17.580
4	31.494	31.173	21.343	26.278	1'50.288	316,7	11:08'07.868
5	31.573	31.178	21.647	26.235	1'50.633	316,7	11:09'58.501

06/09/2020 P = Pits In/Out - C = Lap Time Cancelled

These data/results cannot be reproduced, stored and/or transmitted in whole or in part by any manner of electronic, mechanical, photocopying, recording, broadcasting or otherwise now known or herein after developed without the previous express consent by the copyright owner, except for reproduction in daily press and regular printed publications on sale to the public within 60 days of the event related to those data/results and always provided that copyright symbol appears together as follows below.

© DORNA WSBK ORGANIZATION Srl 2020



MotorLand Aragon 5.077 m

Pirelli Teruel Round, 4 - 6 September 2020 Chronological Analysis Tissot Superpole Race

Start at 11:00'42.013

2 / 3

6	31.695	31.211	21.497	26.283	1'50.686	313,0	11:11'49.187	3	31.765	31.317	21.590	26.403	1'51.075	312,1	11:06'18.484
7	31.637	31.209	21.567	26.329	1'50.742	314,0	11:13'39.929	4	32.192	31.331	21.564	26.383	1'51.470	309,5	11:08'09.954
8	31.663	31.252	21.539	26.221	1'50.675	314,0	11:15'30.604	5	32.174	31.350	21.578	26.301	1'51.403	311,2	11:10'01.357
9	31.788	31.273	21.539	26.386	1'50.986	313,0	11:17'21.590	6	31.912	31.446	21.574	26.386	1'51.318	310,3	11:11'52.675
10	31.719	31.372	21.678	26.382	1'51.151	313,0	11:19'12.741	7	31.842	31.455	21.683	26.396	1'51.376	307,7	11:13'44.051

Race Time 18'30.728

11° 76 L. BAZ (1'50.210)							
Lap	Seg.1	Seg.2	Seg.3	Seg.4	Lap Time	km/h	Local Time

1		31.324	21.483	26.281	1'53.958	309,5	11:02'35.971
2	31.495	31.015	21.448	26.252	1'50.210	312,1	11:04'26.181
3	31.594	31.317	21.523	26.375	1'50.809	311,2	11:06'16.990
4	31.547	31.191	21.457	26.376	1'50.571	311,2	11:08'07.561
5	31.598	31.193	21.580	26.528	1'50.899	308,6	11:09'58.460
6	31.958	31.273	21.464	26.583	1'51.278	309,5	11:11'49.738
7	31.727	31.192	21.475	26.648	1'51.042	307,7	11:13'40.780
8	31.634	31.258	21.483	26.661	1'51.036	306,8	11:15'31.816
9	31.652	31.197	21.415	26.586	1'50.850	306,8	11:17'22.666
10	31.742	31.457	21.594	26.637	1'51.430	306,8	11:19'14.096

Race Time 18'32.083

12° 64 F. CARICASULO (1'50.363)							
Lap	Seg.1	Seg.2	Seg.3	Seg.4	Lap Time	km/h	Local Time

1		31.404	21.623	26.000	1'54.302	315,8	11:02'36.315
2	31.519	31.133	21.621	26.090	1'50.363	314,9	11:04'26.678
3	31.601	31.079	21.471	27.081	1'51.232	316,7	11:06'17.910
4	31.672	31.094	21.456	26.229	1'50.451	315,8	11:08'08.361
5	31.695	31.198	21.558	26.229	1'50.680	315,8	11:09'59.041
6	31.859	31.162	21.590	26.250	1'50.861	316,7	11:11'49.902
7	31.908	31.438	21.567	26.411	1'51.324	314,0	11:13'41.226
8	31.823	31.460	21.500	26.442	1'51.225	313,0	11:15'32.451
9	31.715	31.315	21.544	26.464	1'51.038	313,0	11:17'23.489
10	31.867	31.319	21.464	26.378	1'51.028	313,0	11:19'14.517

Race Time 18'32.504

13° 31 G. GERLOFF (1'50.458)							
Lap	Seg.1	Seg.2	Seg.3	Seg.4	Lap Time	km/h	Local Time

1		31.710	21.561	26.353	1'55.594	317,6	11:02'37.607
2	31.648	31.333	21.498	26.225	1'50.704	314,9	11:04'28.311
3	31.564	31.236	21.424	26.234	1'50.458	315,8	11:06'18.769
4	32.085	31.230	21.663	26.297	1'51.275	317,6	11:08'10.044
5	31.980	31.218	21.464	26.487	1'51.149	311,2	11:10'01.193
6	31.848	31.277	21.397	26.525	1'51.047	311,2	11:11'52.240
7	31.741	31.212	21.355	26.561	1'50.869	310,3	11:13'43.109
8	31.769	31.284	21.270	26.472	1'50.795	310,3	11:15'33.904
9	31.663	31.346	21.431	26.449	1'50.889	311,2	11:17'24.793
10	31.891	31.407	21.346	26.643	1'51.287	309,5	11:19'16.080

Race Time 18'34.067

14° 50 E. LAVERTY (1'50.507)							
Lap	Seg.1	Seg.2	Seg.3	Seg.4	Lap Time	km/h	Local Time

1		32.014	21.599	26.367	1'55.428	322,4	11:02'37.441
2	31.638	31.143	21.537	26.248	1'50.566	320,5	11:04'28.007
3	31.648	31.152	21.528	26.179	1'50.507	323,4	11:06'18.514
4	32.428	31.392	21.652	26.284	1'51.756	324,3	11:08'10.270
5	31.968	31.459	21.649	26.447	1'51.523	321,4	11:10'01.793
6	31.865	31.391	22.149	26.311	1'51.716	319,5	11:11'53.509
7	31.764	31.354	21.712	26.496	1'51.326	317,6	11:13'44.835
8	31.906	31.406	21.701	26.377	1'51.390	318,6	11:15'36.225
9	31.962	31.504	21.988	26.557	1'52.011	315,8	11:17'28.236
10	32.365	31.538	21.754	26.418	1'52.075	314,0	11:19'20.311

Race Time 18'38.298

15° 77 M. SCHEIB (1'51.075)							
Lap	Seg.1	Seg.2	Seg.3	Seg.4	Lap Time	km/h	Local Time

1		31.472	21.643	26.103	1'54.170	312,1	11:02'36.183
2	31.466	31.252	21.975	26.533	1'51.226	313,0	11:04'27.409

16° 12 X. FORES (1'50.841)							
Lap	Seg.1	Seg.2	Seg.3	Seg.4	Lap Time	km/h	Local Time

1		31.899	21.894	26.159	1'55.667	317,6	11:02'37.680
2	31.657	31.401	21.773	26.285	1'51.116	314,0	11:04'28.796
3	31.831	31.181	21.544	26.285	1'50.841	311,2	11:06'19.637
4	31.776	31.285	21.577	26.305	1'50.943	313,0	11:08'10.580
5	32.017	31.359	21.698	26.314	1'51.388	312,1	11:10'01.968
6	31.864	31.422	22.111	26.489	1'51.886	313,0	11:11'53.854
7	31.993	31.437	21.815	26.411	1'51.656	309,5	11:13'45.510
8	31.975	31.320	21.663	26.383	1'51.341	308,6	11:15'36.851
9	31.922	31.382	21.891	26.423	1'51.618	313,0	11:17'28.469
10	32.390	31.593	21.821	26.410	1'52.214	311,2	11:19'20.683

Race Time 18'38.670

17° 33 M. MELANDRI (1'50.668)							
Lap	Seg.1	Seg.2	Seg.3	Seg.4	Lap Time	km/h	Local Time

1		31.643	21.619	26.185	1'55.051	324,3	11:02'37.064
2	31.774	31.657	22.423	26.289	1'52.143	323,4	11:04'29.207
3	31.775	31.300	21.550	26.043	1'50.668	323,4	11:06'19.875
4	32.029	31.470	21.591	26.037	1'51.127	323,4	11:08'11.002
5	31.997	31.455	21.652	26.109	1'51.213	323,4	11:10'02.215
6	31.901	31.490	21.916	26.186	1'51.493	322,4	11:11'53.708
7	32.003	32.062	21.893	26.228	1'52.186	322,4	11:13'45.894
8	31.990	31.443	21.729	26.030	1'51.192	323,4	11:15'37.086
9	32.182	31.466	21.747	26.241	1'51.636	322,4	11:17'28.722
10	32.287	31.815	22.178	26.536	1'52.816	316,7	11:19'21.538

Race Time 18'39.525

18° 71 M. FERRARI (1'51.807)							
Lap	Seg.1	Seg.2	Seg.3	Seg.4	Lap Time	km/h	Local Time

1		32.114	21.976	26.388	1'56.852	317,6	11:02'38.865
2	32.261	31.505	22.084	26.358	1'52.208	317,6	11:04'31.073
3	32.566	31.698	21.887	26.294	1'52.445	314,9	11:06'23.518
4	32.010	31.536	21.799	26.462	1'51.807	313,0	11:08'15.325
5	32.268	31.650	21.908	26.494	1'52.320	314,9	11:10'07.645
6	32.918	31.794	22.028	26.817	1'53.557	312,1	11:12'01.202
7	32.472	31.615	21.773	26.792	1'52.652	311,2	11:13'53.854
8	32.564	31.839	22.077	26.592	1'53.072	305,9	11:15'46.926
9	32.581	31.578	21.764	26.716	1'52.639	305,9	11:17'39.565
10	32.434	31.776	21.900	26.683	1'52.793	304,2	11:19'32.358

Race Time 18'50.345

19° 20 S. BARRIER (1'51.908)							
Lap	Seg.1	Seg.2	Seg.3	Seg.4	Lap Time	km/h	Local Time

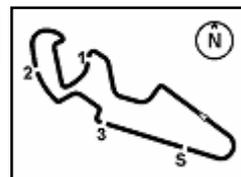
1		32.121	21.906	26.471	1'56.529	315,8	11:02'38.542
2	32.272	31.507	21.910	26.559	1'52.248	312,1	11:04'30.790
3	32.584	31.375	21.921	26.469	1'52.349	310,3	11:06'23.139
4	32.183	31.469	21.774	26.482	1'51.908	311,2	11:08'15.047
5	32.433	31.543	21.989	26.831	1'52.796	308,6	11:10'07.843
6	32.590	31.758	21.997	26.894	1'53.239	309,5	11:12'01.082
7	32.461	31.460	21.884	26.853	1'52.658	308,6	11:13'53.740
8	32.403	31.663	22.096	26.906	1'53.068	307,7	11:15'46.808
9	32.857	32.040	22.220	26.852	1'53.969	310,3	11:17'40.777
10	32.661	32.023	22.351	27.259	1'54.294	304,2	11:19'35.071

Race Time 18'53.058

06/09/2020 P = Pits In/Out - C = Lap Time Cancelled

These data/results cannot be reproduced, stored and/or transmitted in whole or in part by any manner of electronic, mechanical, photocopying, recording, broadcasting or otherwise now known or herein after developed without the previous express consent by the copyright owner, except for reproduction in daily press and regular printed publications on sale to the public within 60 days of the event related to those data/results and always provided that copyright symbol appears together as follows below.

© DORNA WSBK ORGANIZATION Srl 2020


Pirelli Teruel Round, 4 - 6 September 2020
Chronological Analysis Tissot Superpole Race

Start at 11:00'42.013

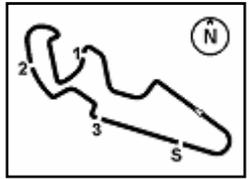
20° 40 R. RAMOS (1'52.116)							
Lap	Seg.1	Seg.2	Seg.3	Seg.4	Lap Time	km/h	Local Time
1		32.217	21.959	26.451	1'56.749	309,5	11:02'38.762
2	32.157	31.613	21.928	26.544	1'52.242	311,2	11:04'31.004
3	32.465	31.732	21.866	26.572	1'52.635	307,7	11:06'23.639
4	32.043	31.678	21.917	26.478	1'52.116	309,5	11:08'15.755
5	32.109	31.773	21.847	26.539	1'52.268	310,3	11:10'08.023
6	32.742	31.841	22.081	26.569	1'53.233	309,5	11:12'01.256
7	32.577	31.743	21.876	26.540	1'52.736	306,8	11:13'53.992
8	32.348	31.724	22.109	26.862	1'53.043	302,5	11:15'47.035
9	32.635	32.244	22.264	26.755	1'53.898	306,8	11:17'40.933
10	32.528	32.216	22.017	27.463	1'54.224	297,5	11:19'35.157
Race Time 18'53.144							

21° 13 T. TAKAHASHI (1'52.335)							
Lap	Seg.1	Seg.2	Seg.3	Seg.4	Lap Time	km/h	Local Time
1		32.327	22.002	26.647	1'57.672	311,2	11:02'39.685
2	31.962	31.793	21.879	26.701	1'52.335	312,1	11:04'32.020
3	32.238	31.803	21.739	27.104	1'52.884	311,2	11:06'24.904
4	32.610	31.722	21.837	28.185	1'54.354	309,5	11:08'19.258
5	32.457	31.906	21.831	26.789	1'52.983	308,6	11:10'12.241
6	32.099	31.817	21.874	26.926	1'52.716	307,7	11:12'04.957
7	32.190	31.773	21.723	26.928	1'52.614	306,8	11:13'57.571
8	32.080	32.044	21.871	26.970	1'52.965	306,8	11:15'50.536
9	32.124	32.123	21.912	26.955	1'53.114	308,6	11:17'43.650
10	32.144	31.917	22.041	27.101	1'53.203	308,6	11:19'36.853
Race Time 18'54.840							

06/09/2020 P = Pits In/Out - C = Lap Time Cancelled

These data/results cannot be reproduced, stored and/or transmitted in whole or in part by any manner of electronic, mechanical, photocopying, recording, broadcasting or otherwise now known or herein after developed without the previous express consent by the copyright owner, except for reproduction in daily press and regular printed publications on sale to the public within 60 days of the event related to those data/results and always provided that copyright symbol appears together as follows below.

© DORNA WSBK ORGANIZATION Srl 2020



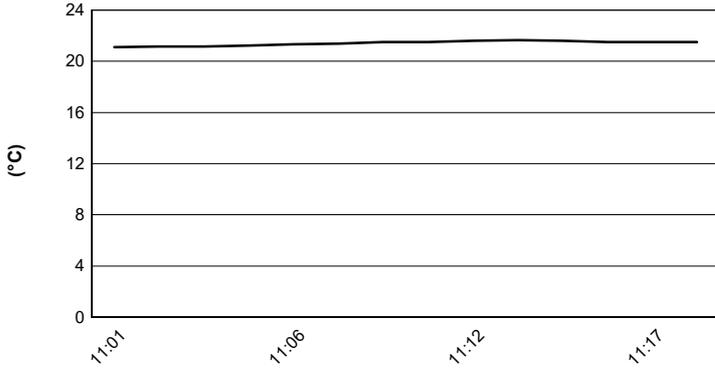
MotorLand Aragon 5.077 m

Pirelli Teruel Round, 4 - 6 September 2020

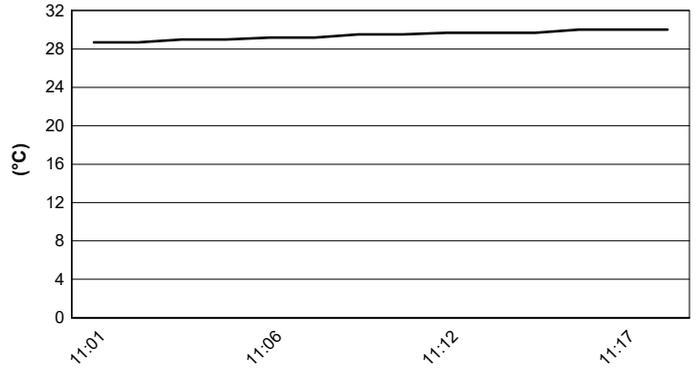
Weather Report Tissot Superpole Race

Session started 11:01 - Session ended 11:19


Air Temperature



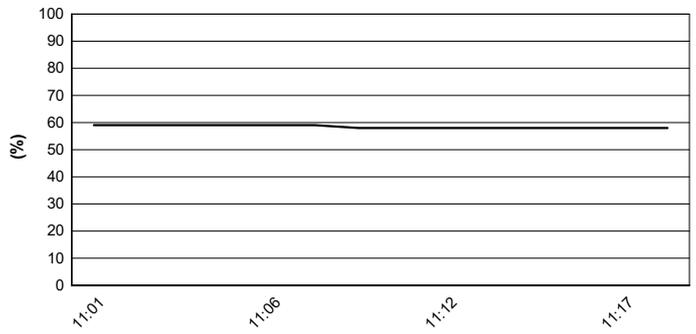
Track Temperature



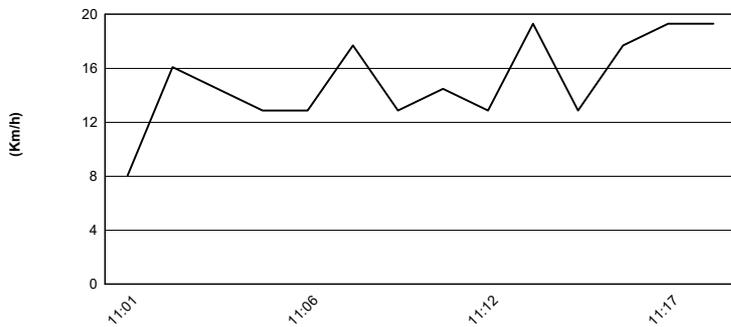
Air Pressure



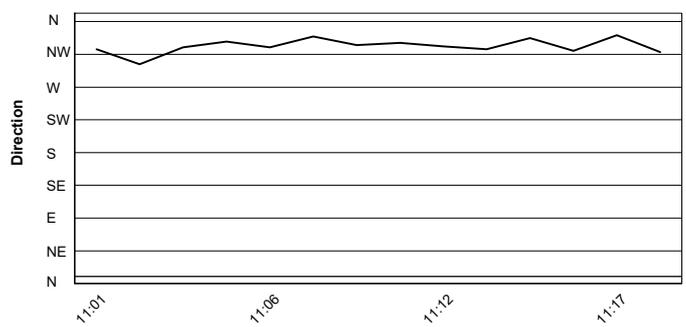
Humidity



Wind Speed



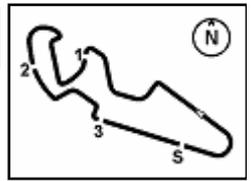
Wind Direction



06/09/2020

These data/results cannot be reproduced, stored and/or transmitted in whole or in part by any manner of electronic, mechanical, photocopying, recording, broadcasting or otherwise now known or herein after developed without the previous express consent by the copyright owner, except for reproduction in daily press and regular printed publications on sale to the public within 60 days of the event related to those data/results and always provided that copyright symbol appears together as follows below.

© DORNA WSBK ORGANIZATION Srl 2020



Pirelli Teruel Round, 4 - 6 September 2020
Manufacturers Standings

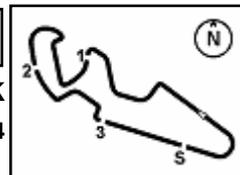
	Points	Points From First	Points From Previous	March 1	August 2	August 9	August 30	September 6	September 20	October 4	October 18						
				PHILLIP ISLAND	JEREZ	PORTIMÃO	ARAGON	TERUEL	BARCELONA	MAGNY-COURS	ESTORIL						
1 KAWASAKI	244			20 25 12	20 11 12	25 25 12	16 25 12	20 9									
2 DUCATI	225	19		16 16 7	25 25 9	11 20 5	25 20 9	25 12									
3 YAMAHA	175	69	50	25 13 9	16 16 7	20 16 9	11 10 7	13 3									
4 HONDA	103	141	72	11 10 2	9 8 1	7 11 1	6 16 6	9 6									
5 BMW	61	183	42	7 6 4	1 5 4	8 9 4	4	8 1									
6 APRILIA	4	240	57		4												

06/09/2020 First Line: Race 1 & 2 - Second Line: Tissot Superpole Race

These data/results cannot be reproduced, stored and/or transmitted in whole or in part by any manner of electronic, mechanical, photocopying, recording, broadcasting or otherwise now known or herein after developed without the previous express consent by the copyright owner, except for reproduction in daily press and regular printed publications on sale to the public within 60 days of the event related to those data/results and always provided that copyright symbol appears together as follows below.

© DORNA WSBK ORGANIZATION Srl 2020





Pirelli Teruel Round, 4 - 6 September 2020

Tissot Superpole Award

MotorLand Aragon 5.077 m

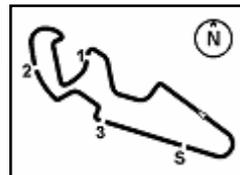
	Points	Points From First	Points From Previous	March 1	August 2	August 9	August 30	September 6	September 20	October 4	October 18							
				PHILLIP ISLAND	JEREZ	PORTIMÃO	ARAGON	TERUEL	BARCELONA	MAGNY-COURS	ESTORIL							
1 REA Jonathan (GBR)	109			7 12	9 12	12 12	12 12	12 9										
2 REDDING Scott (GBR)	79	30		9 7	12 9	2 5	7 9	7 12										
3 RAZGATLIOGLU Toprak (TUR)	47	62	32	6 9	5	9 9	3	3 3										
4 SYKES Tom (GBR)	44	65	3	12 4	7 4	6 4		6 1										
5 LOWES Alex (GBR)	39	70	5	2 6	3	7 6	6 4	1 4										
6 VAN DER MARK Michael (NED)	39	70	0	4 5	6 7	5 3	2 7											
7 BAZ Loris (FRA)	37	72	2	3 3	4 6	4 7	9 1											
8 RINALDI Michael Ruben (ITA)	29	80	8	1		3 2	5 2	9 7										
9 BAUTISTA Alvaro (ESP)	22	87	7		2		3 6	5 6										
10 DAVIES Chaz (GBR)	21	88	1		3 5		1 5	2 5										
11 HASLAM Leon (GBR)	20	89	1	5 2	1 1	1	4	4 2										
12 GERLOFF Garrett (USA)	2	107	18		2													
13 LAVERTY Eugene (IRL)	1	108	1			1												
14 CORTESE Sandro (GER)	1	108	0	1														

06/09/2020 Odd points columns: Tissot Superpole Even points columns: Tissot Superpole Race

These data/results cannot be reproduced, stored and/or transmitted in whole or in part by any manner of electronic, mechanical, photocopying, recording, broadcasting or otherwise now known or herein after developed without the previous express consent by the copyright owner, except for reproduction in daily press and regular printed publications on sale to the public within 60 days of the event related to those data/results and always provided that copyright symbol appears together as follows below.

© DORNA WSBK ORGANIZATION Srl 2020





Pirelli Teruel Round, 4 - 6 September 2020 Championship Standings

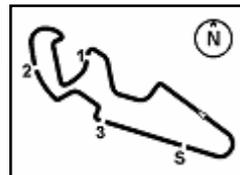
Points	Points From First	Points From Previous	March 1 PHILLIP ISLAND		August 2 JEREZ		August 9 PORTIMÃO		August 30 ARAGON		September 6 TERUEL		September 20 BARCELONA		October 4 MAGNY-COURS		October 18 ESTORIL		
			1	2	1	2	1	2	1	2	1	2	1	2	1	2	1	2	
1	REA Jonathan (GBR)	218	20	10	20	12	25	25	16	25	20								
			12	12	12	12	12	12	12	12	9								
2	REDDING Scott (GBR)	191	27	16	16	25	25	9	20	25	13								
			7	9	9	5	9	9	12	12	12								
3	DAVIES Chaz (GBR)	141	77	8	11	13	20	5	13	20	20	16							
			5	5	5	5	5	5	5	5	5								
4	RAZGATLIOGLU Toprak (TUR)	138	80	3	25	16	16	20	8	10	8	11							
			9	9	9	9	9	9	3	3	3	3							
5	VAN DER MARK Michael (NED)	123	95	15	13	13	9	16	16	11	10	13							
			5	7	3	7	3	7	7	7	7	7							
6	LOWES Alex (GBR)	116	102	7	20	25	7	11	13	6	4	7	10						
			6	3	6	3	6	3	6	4	4	4	4						
7	RINALDI Michael Ruben (ITA)	111	107	5	6	10	13	11	10	13	11	25							
			1	1	2	2	2	2	2	2	7	7							
8	BAUTISTA Alvaro (ESP)	83	135	28	10	10	9	8	7	11	16	6	6						
9	BAZ Loris (FRA)	68	150	15	9	8	11	10	7	9	4	1	4						
			3	6	7	7	7	7	7	1	1	1	1						
10	HASLAM Leon (GBR)	62	156	6	11	4	6	4	4	3	6	9	9						
			2	1	1	1	1	1	1	1	2	2	2						
11	SYKES Tom (GBR)	58	160	4	7	6	5	8	9	4	6	1	6						
			4	4	4	4	4	4	4	1	1	1	1						
12	GERLOFF Garrett (USA)	33	185	25	2	5	6	2	5	6	5	5	5						
13	FORES Xavi (ESP)	30	188	3	5	3	3	3	3	8	5	3	3						
14	CARICASULO Federico (ITA)	29	189	1	4			1	7	7	3	7	7						
15	LAVERTY Eugene (IRL)	26	192	3	5	1	6	4	2	8	8	8	8						
16	MELANDRI Marco (ITA)	19	199	7		8	7	2	2	2	2	2	2						
17	CORTESE Sandro (GER)	14	204	5	3	7	2	2											
18	MERCADO Leandro (ARG)	12	206	2			1	6	5	5	5	5	5						
19	SCHEIB Maximilian (CHI)	11	207	1	1	9				1	1	1	1						
20	BARRIER Sylvain (FRA)	5	213	6				1	4	4	4	4	4						
21	PONSSON Christophe (FRA)	4	214	1		4													
22	RAMOS Roman (ESP)	3	215	1					3	3	3	3	3						
23	TAKAHASHI Takumi (JPN)	2	216	1					1	1	1	1	1						
24	FERRARI Matteo (ITA)	2	216	0							2	2	2						

06/09/2020 First Line: Race 1 & 2 - Second Line: Tissot Superpole Race

These data/results cannot be reproduced, stored and/or transmitted in whole or in part by any manner of electronic, mechanical, photocopying, recording, broadcasting or otherwise now known or herein after developed without the previous express consent by the copyright owner, except for reproduction in daily press and regular printed publications on sale to the public within 60 days of the event related to those data/results and always provided that copyright symbol appears together as follows below.

© DORNA WSBK ORGANIZATION Srl 2020





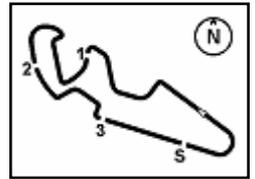
Pirelli Teruel Round, 4 - 6 September 2020 Championship Standings

Points	Points From First	Points From Previous	Independent Riders															
			March 1 PHILLIP ISLAND	August 2 JEREZ	August 9 PORTIMÃO	August 30 ARAGON	September 6 TERUEL	September 20 BARCELONA	October 4 MAGNY-COURS	October 18 ESTORIL								
1 RINALDI Michael Ruben (ITA)	111		6 1	10 13	11 10 2	13 11 2	25 7											
2 BAZ Loris (FRA)	68 43		9 8 3	11 6	10 7	9 1	4											
3 GERLOFF Garrett (USA)	33 78 35		2	5 6 2	2 5	6	5											
4 FORES Xavi (ESP)	30 81 3		5	3 3	3	8 5	3											
5 CARICASULO Federico (ITA)	29 82 1		4		1 7	7 3	7											
6 MELANDRI Marco (ITA)	19 92 10			8 7	2	2												
7 CORTESE Sandro (GER)	14 97 5		3 7	2 2														
8 MERCADO Leandro (ARG)	12 99 2			1	6	5												
9 SCHEIB Maximilian (CHI)	11 100 1		1 9			1												
10 BARRIER Sylvain (FRA)	5 106 6				1	4												
11 PONSSON Christophe (FRA)	4 107 1		4															
12 RAMOS Roman (ESP)	3 108 1				3													
13 FERRARI Matteo (ITA)	2 109 1					2												
14 TAKAHASHI Takumi (JPN)	2 109 0				1	1												

06/09/2020 First Line: Race 1 & 2 - Second Line: Tissot Superpole Race

These data/results cannot be reproduced, stored and/or transmitted in whole or in part by any manner of electronic, mechanical, photocopying, recording, broadcasting or otherwise now known or herein after developed without the previous express consent by the copyright owner, except for reproduction in daily press and regular printed publications on sale to the public within 60 days of the event related to those data/results and always provided that copyright symbol appears together as follows below.

© DORNA WSBK ORGANIZATION Srl 2020



MotorLand Aragon 5.077 m

Pirelli Teruel Round, 4 - 6 September 2020

Starting Grid - Race 2

18 Laps x 5,077 km = 91,386 km

Pos	Number	Name	Team	Pos
1	45	REDDING S.	Ducati	1
2	1	REA J.	Kawasaki	2
3	21	RINALDI M.	Ducati	3
4	19	BAUTISTA A.	Honda	4
5	7	DAVIES C.	Ducati	5
6	22	LOWES A.	Kawasaki	6
7	54	RAZGATLIOGLU T.	Yamaha	7
8	91	HASLAM L.	Honda	8
9	66	SYKES T.	BMW	9
10	76	BAZ L.	Yamaha	10
11	64	CARICASULO F.	Yamaha	11
12	60	VAN DER MARK M.	Yamaha	12
13	77	SCHEIB M.	Kawasaki	13
14	31	GERLOFF G.	Yamaha	14
15	12	FORES X.	Kawasaki	15
16	50	LAVERTY E.	BMW	16
17	33	MELANDRI M.	Ducati	17
18	40	RAMOS R.	Kawasaki	18
19	20	BARRIER S.	Ducati	19
20	71	FERRARI M.	Ducati	20
21	13	TAKAHASHI T.	Honda	21

06/09/2020 The Race Director

These data/results cannot be reproduced, stored and/or transmitted in whole or in part by any manner of electronic, mechanical, photocopying, recording, broadcasting or otherwise now known or herein after developed without the previous express consent by the copyright owner, except for reproduction in daily press and regular printed publications on sale to the public within 60 days of the event related to those data/results and always provided that copyright symbol appears together as follows below.

© DORNA WSBK ORGANIZATION Srl 2020

FKR PERUGIA TIMING



Official Tyre Supplier



Official Timekeeper